

European Board of Ophthalmology

EBOD exam 2021

What the candidate should know about the exam process



When?

- 2 online exams in 2021:
 - -June 4th: candidates deferred from 2020
 - November 19th: candidates first applying 2021
- www.ebo-online.org for details

Registrations for 2021 (June and November) are now closed, but exam information is available



Where & How?

- Home or quiet place
- Laptop connected to high speed internet (wired, wifi)
- Windows 10 or Macbook
- Google chrome required
- Webcam, microphone, chargers needed
- Smartphone to act as "backup camera"
- Remotely proctored / ProctorExam:
- Video example: https://youtu.be/zlePW7DrcD0

Have ID: Passport, Driver's License, National ID Card



Where & How? (cont.)

- Alone in the room
- One pencil and empty paper allowed
- One bottle of water and one snack allowed
- Headphones, headsets, airpods and earphones are <u>not</u> permitted
- You may not use a second screen for the exam
- Restroom is allowed once for five minutes but the exam countdown will continue. Raise your hand to let the remote invigilator know
- Technical invigilation provided for IT questions (through chat box)
- Clinical invigilation not provided: no possibility of questions concerning the content of the exam during the exam



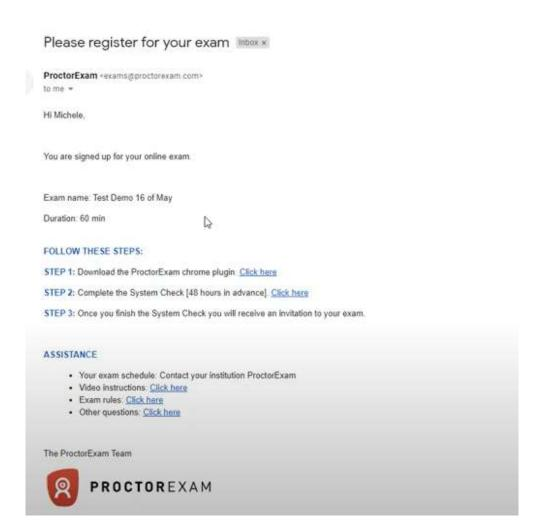
Format?

- Online MCQ + online clinical cases
 - 2 hours MCQ + 1 hour clinical cases respectively
 - Weighting: 40% for MCQ, 60% for Clinical Cases
- English language
- Speedwell eSystem platform
- Week before exam: connection test to Speedwell eSystem and trial exam
 - Login and password sent for test
 - Familiarise yourself with technical interface
- Up to 48 hrs before exam Do the "System Test" with ProctorExam to check your set up is working
- On June 4th: Log into ProctorExam system, which will direct you into Speedwell eSystem



Getting Ready

- Email will come from ProctorExam (keep an eye on your spam / "Other" / "Promotion" email folders
- AT LEAST 48 hrs in advance



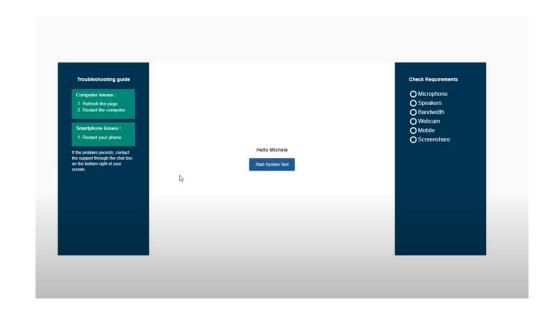


Getting Ready

ProctorExam email links to

- Download Chrome
 Extension
- System check
 - Microphone
 - Speakers
 - Webcam
 - Mobile
 - Screenshare

Follow instructions



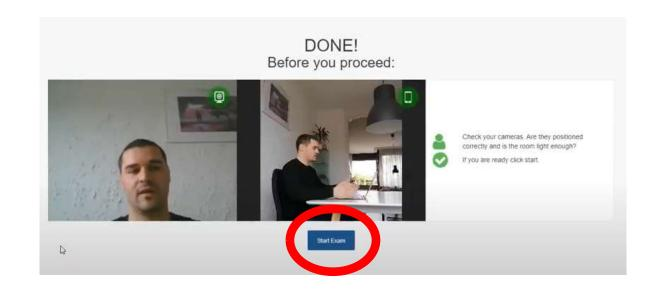
Follow steps in ProctorExam email as soon as you receive it – make sure your set up works for exam!



When Taking Exam European Board of Ophthalmology

ProctorExam will perform

- System check
- ID Check
- Room Check
- Present rules



Exam opens in new tab – keep ProctorExam tab open

Online MCQ exam



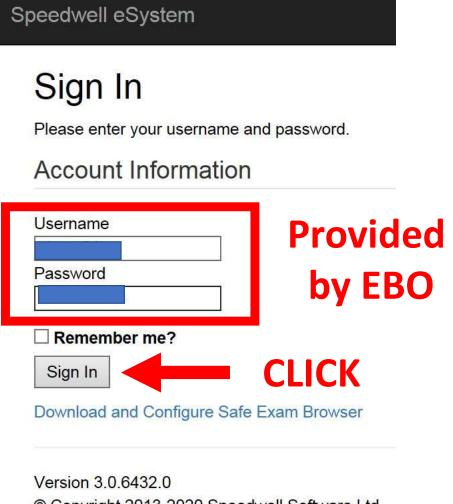
- Between 09:00 and 12:00 CET
- Exact time will be announced 1 week before the exam
- •52 questions:
 - Stem sets the context
 - 5 statements to be marked True/ False/ Don't know
 - 260 answers required
- Covers the complete program: basic sciences, medical or surgical topics relevant to the practice of ophthalmology





For Practice version (sent one week in advance), sign in with information sent from EBO

On Exam Day, you will be signed in by **ProctorExam**



© Copyright 2013-2020 Speedwell Software Ltd





Exams Not Taken		
Code	Name	
EBOTEST2020	EBO Test Exam (for Executive)	
Exams Tak	en	
Code	Name	



Exam will be listed on entry page. Click Take

Online MCQ exam



Time Remaining: 00:29:51

EBO Test Exam

LDO Test Liami

In this online exam, you will be presented with a statement, followed by 5 statements. You are asked to mark each statement True or False (or Don't Know).

A correct answer is awarded 1 point
An incorrect (or empty) answer will be penalised 0.5 points
"Don't know" is not awarded or penalised, and so attracts a score of 0

When you have answered the questions, you will be shown a review screen, from where you can adjust your responses, if you wish.

Exam instructions

Online MCQ exam



Questions 1 to 5 of 0

Time Remaining: 00:28:32

EBO Test Exam

Options:

- A. TRUE
- B. FALSE

A 5-year old boy, tall for his age with long thin fingers and hyperextensible finger joints, presents with bilaterally subluxated lenses, one down and in and the other up and out. Both parents are normal and there is no family history:

The most likely diagnosis is Weill-Marchesani syndrome
 An electroretinogram is indicated
 Visual acuity is best helped by aphakic or phakic spectacle correction based on retinoscopy and subjective refinement
 In the differential diagnosis an autosomal recessive disease such as homocystinuria should not be considered
 An echocardiogram should be performed
 B. FALSE





59	May require penetrating keratoplasty	TRUE	Review
60	Starts in early childhood	FALSE	Review
	18		

If you are happy with your answers, press the Finished button to complete the exam. You want to be able to change your answers after this.



Very important!! This saves your answers!!!

Online MCQ exam



Speedwell eSystem

Sign Out

Thank you for completing the exam.

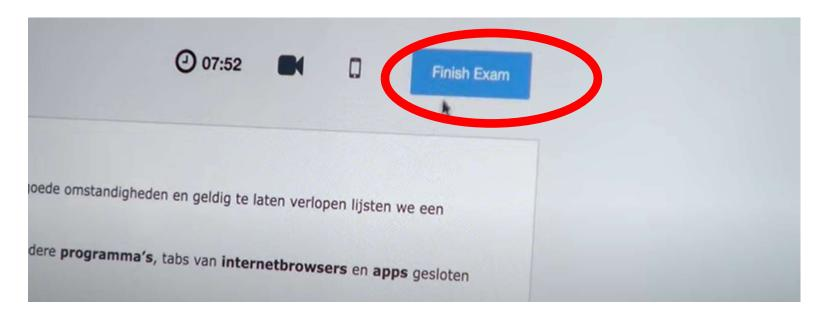
Your answers have been collected, and your results will be released to you in due course.

Back To My Exams

Close this tab, then Finish exam on ProctorExam -> (see next Slide)



Online MCQ exam Very important



IMPORTANT

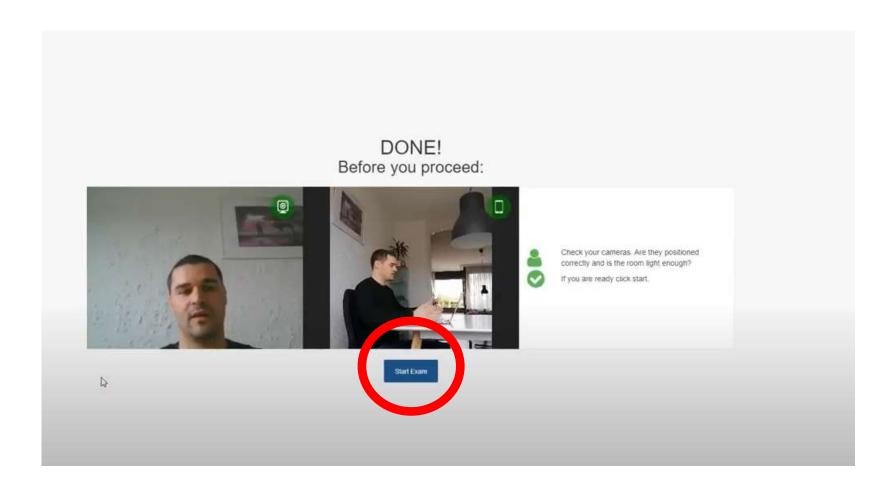
- Click "Finished" at end of Speedwell exam (to save your answers)
- Click "Finish Exam" in ProctorExam (to end monitoring)
- Close Browser tabs



- Between 13 and 15 CET
- Exact time will be announced 1 week before the exam
- •8 cases: A1, A2, B1, B2, C1, C2, D1, D2
 - A. Optics, refraction, neuro / pediatrics, strabismus
 - B. Cornea, external / Orbit, adnexa
 - C. Glaucoma / Cataract, refractive
 - D. Retina / Uveitis







Exam opens in new tab – keep ProctorExam tab open



Exams Not Taken

Code	Name	
2021_EBO TEST A	2021 EBO TEST A VSA EXAM	Detail: Take

Exams Taken

Code Name

Download and Configure Safe Exam Browser

Exam will be listed on entry page. Click Take



wellesystem.com/delivery/ExamEvent/Take/269

In this exam, you will be tested on your clinical knowledge and decision making.

You will be presented with 8 cases.

For each case, you will be presented with:

- Summary clinical data / history for the patient
- Images

For each case, you will need to consider:

- Key findings in the images you see
- Potential diagnoses
- Prognosis
- Management / treatment options

These questions are "Very short answer" types. Under each question is a small text box, where you can type in a short answer.

Be brief - for example, if you were being asked for a diagnosis, be as specific as possible in a few words. Avoid using acronyms unless they are widely used.

Click on images to magnify them, then click the "Close magnification" button to go back to the question.

To proceed through the exam, click/ tap the ">" button at the bottom of the screen.

Exam instructions



Question 1 of 29

Patient History:

Text

For this case, over the next few screens you will be asked to identify important features, your diagnosis and treatment options.

Pictures





Describe what you see on the right.

Enter only a short description, including only the most important information.



100 character answer in the field 5 questions per case

What disease would you suspect?

Enter only the disease name into the space below.

What is the most important diagnostic test?

What is the diagnosis?

Enter only the diagnosis into the space below.

What is the treatment?

Enter only the treatment into the space below.



 \equiv

2021 EBG

Review Your Responses

Answered Questions

Number	Question Text	Your Response	
1			Review
2			
3			Review
4			Review
5			Review
6			Review
7			Review
3			Review
)			Review
10			Review
11			Review
12			Review
3			Review
4			Review







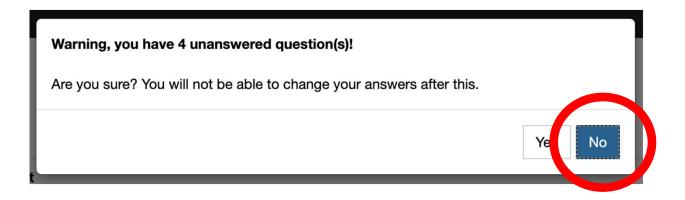


2021 EB 16 Review 17 Review 18 Review 19 Review Review 20 21 Review 22 Review Your answers 23 Review 24 Review 25 Review 26 Review 27 Review 28 Review 29 Review If you are happy with your answers, press the Finished button to complete the exam. You will not be able to change your answers after this.



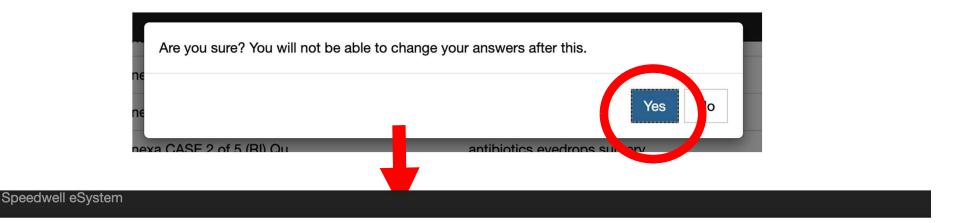
Very important





You will be told if you miss a question





You have now answered all questions in this exam. Click "Finish" to submit them and end your attempt.

You will receive your results in due course.

Back To My Exams

Confirm you are finished the exam.

Close this tab, go back to ProctorExam tab





IMPORTANT

- Click "Finished" at end of Speedwell exam (to save your answers)
- Click "Finish Exam" in ProctorExam (to end monitoring)
- Close Browser tabs

(Results around 2 weeks)